



October 2017

Stanislaus County

- 541,560 Population¹
- 34.1 Median Age¹
- . 78.25 Years Life Expectancy ²
- \$50,125 Median
 Household Income³
- 40.9% Speak a language other than English at home³
- 1,515 square miles⁴
- 9 Cities
- 25 County Parks
- 5 Hospitals
- 13.2 inches Average Annual Rainfall⁵



¹Census 2016 Population Estimate
²2014, US County-Level Trands in Morality Rates
for Major Causes of Death, 1980-2014 DwyerLindgren L, Bertozzi-Villa A. Stubbs RW et al.
JAMA. 2016;316(22):2385-2401
³Census 2011-2015 American Community
Survey 5-year average
⁴2010 Census Gazetteer File
⁵USClimateData.com

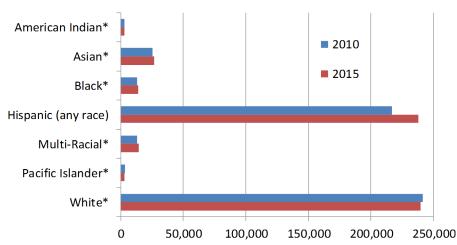
Located in the heart of California's rich central valley Stanislaus County's stated goal is to be the best county in America. For over 150 years, Stanislaus County has been synonymous with rich agriculture and strong communities. Top commodities include Almonds, Milk, Chickens, and Cattle.

Stanislaus County is governed by a CEO, and a board of supervisors, elected from each of five Supervisorial Districts.

With the vision of "Water, Wealth,
Contentment, Health" the city of
Modesto is the county seat
with 39% of the population.

The county is intersected by two major freeways and truck routes, I-5 and CA-99, as they travel the length of the valley transporting goods across the state and the country.

Stanislaus County Race and Ethnicity Estimates



Source: California Department of Finance

* Non-Hispanic



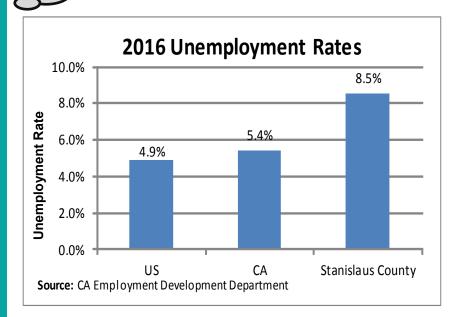


October 2017

Work, Housing and Crime

- 1 in 4 employees work in Agriculture or Manufacturing¹
- 8.0% Unemployment July 2017²
- 56.7% Owner-occupied housing³
- \$274,300 Median Home Value³
- 533 per 100,000 Violent Crime Rate⁴
- 4,344 per 100,000 Property Crime Rate⁴ (second worst in the state)
- 77.2% of adults have High school diploma or GED⁵
- 16.5% of adults have Bachelor's degree or higher⁵

Stanislaus County received failing grades from the American Lung Association in 2017 for all three indicators of air quality: Ozone, 24-Hour Particle Pollution, and Annual Particle Pollution.



¹Stanislaus County Comprehensive Economic Development Strategy 2017-2022 ²CA Employment Development Department ³Census 2016 American Community Survey ⁴CA Department of Justice 2005-2014 ⁵American Community Survey 2011-2015, adults 25 and older 17 Estimated Drug-Induced Deaths per 100,000 Population per Year

Source: CDPH County Health Status Profile 2017





October 2017

Children and Education

- •147,117 Children under 18¹
- •41.8% of households have children²
- •107,612 Students enrolled in K-12 2015-2016³
- 25 School Districts
- •23.9% of children are living in poverty⁴
- •35% of children are living in households with single parents⁵
- •9.9% High School Drop-Out Rate⁶
- •6.3 infant mortality rate per 1.000 live births⁴
- •27.7 Age-Specific Birth rate to mothers 15-19 years old⁴

¹Census 2016 Population Estimate

²Census American Community Survey 2011-2015

5 year estimates

California Department of Finance

⁴2017 CDPH County Health status profile

⁵2017 County Health Rankings and Road Maps

⁶California Department of Education CAL-PADS





39% of 3rd graders tested proficient or better at reading

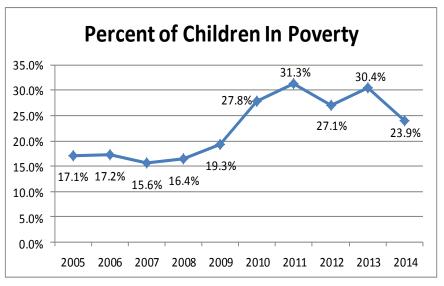
Source: CA Department of Education STAR Test Results 2013

High School Graduation Rate 83.8%

(California rate 83.2%) 2015-2016

Source: CA Department of Education CALPADS





Source: CDPH County Health Status Profiles 2008-2017





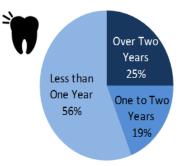
October 2017

Health

- 793.3 per 100,000 Ageadjusted Death Rate
- . 19.6% of residents under 65 have no health insurance²
- 22% of kids age 1-18 have never been to the dentist³
- 19.3% of the population has asthma4
- 12.3% of adults have diabetes
- 412.6 cancer diagnoses per 100.000 population⁶
- 427 people hospitalized or dead from car accidents in 2013⁷
- 221 Syphilis diagnoses in 2016⁸
- 135.1 Death rate from Coronary Heart Disease (Worst in California)1

¹CDPH County Health Status Profile 2017 ²CA Office of Statewide Planning and Development ³2014 California Health Interview Survey ⁴2015 California Health Interview Survey ⁵2014-2015 California Health Interview Survey ⁶State Cancer Profiles 2010-2014 ⁷EpiCenter California Departmetn of Public Health ⁸CalREDIE Confirmed and Probable, episode date

The Last Time Adults Went to the Dentist





Source: 2017 CA Health Interview Study

23.1% of 11th graders have smoked Tobacco.



Source: CDPH Death Statistical Master Files 2010-2012

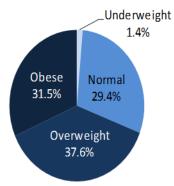
Source: 2011-2013 CA Healthy Kids Survey

Source: 2014 CA Health Interview Survey

Top 5 Causes of Death

- 1. Diseases of the Heart
- 2. Cancer (Malignant Neoplasms)
- 3. Chronic Lower Respiratory Diseases
- 4. Stroke (Cerebrovascular Diseases)
- 5. Unintentional Injury

Adult Body Mass Index



93% of Residents have Access to **Exercise Opportunities**

20% of Adults are Physically Inactive

Source: 2017 County Health Rankings

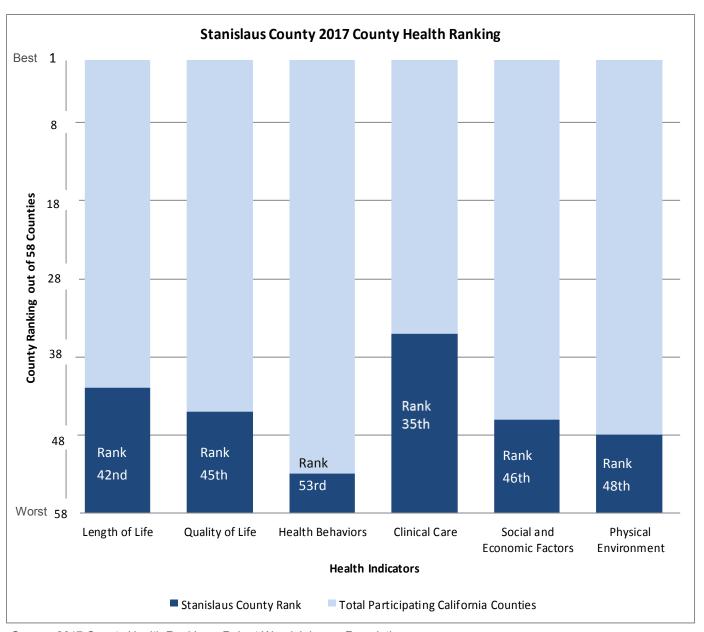
Source: 2015 CA Health Interview Survey





October 2017

How Does Stanislaus Compare to Other California Counties?



Source: 2017 County Health Rankings, Robert Wood Johnson Foundation